


INTERLAM





ABSINTHE

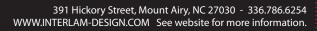
The smaller of the three ribbed patterns (of Absinthe, Brandy or Eden), this pattern demonstrates subtle ribbed texture with minute side to side movement that can be oriented either vertically or horizontally on the sheet.





The medium pattern size of the three ribbed patterns (of Absinthe, Brandy or Eden), this pattern demonstrates a larger ribbed texture with more side to side movement that can be orientated either vertically or horizontally on the sheet.









This pattern produces a classic woven or linen appearance which evokes a timeless beauty contributing to any well designed surrounding. The pattern is not orientated to either direction.





The largest pattern size of the three ribbed patterns (of Absinthe, Brandy or Eden), this pattern demonstrates the largest and deepest ribbed texture with more frequent side to side movement that can be orientated either vertically or horizontally on the sheet.



391 Hickory Street, Mount Airy, NC 27030 - 336.786.6254 WWW.INTERLAM-DESIGN.COM See website for more information.

EDEN



A wonderfully deliberate combination of clean sweeping lines and flat surfaces. Heather creates a subtle texture that compliments the natural grain of the veneers. It adds grace and beauty without overpowering the design intent.





SOF

This pattern makes use of very modern, sleek lines of varying thickness and length. Straight lines are ever-present in western architecture and engineering, drawing from nature and mathematics. Architectural aesthetics can easily be dictated by this practical pattern that can be orientated either vertically or horizontally on the sheet.





This pattern creates a quirky and whimsical pattern reminiscent of matchsticks. This playful pattern is at home in any style of design and can bridge the gap between flair and grace. This pattern can be orientated either vertically or horizontally on the sheet.



391 Hickory Street, Mount Airy, NC 27030 - 336.786.6254 WWW.INTERLAM-DESIGN.COM See website for more information.

SUANTON





Delicate hammertones populate this refined surface to create an arrangement of shadows and reflections. This pattern is the perfect addition to any project when less is more. This pattern can be orientated either vertically or horizontally on the sheet.



391 Hickory Street, Mount Airy, NC 27030 - 336.786.6254 WWW.INTERLAM-DESIGN.COM See website for more information.

RIESLING



Nostalgic memories of days gone by, this rustic creation of roughhewn logs and barn wood will enhance your boldest endeavor whether it is urban or rural renewal. This pattern is orientated vertically only.




STYLES AND AVAILABLE VENEERS



Style: ABSINTHE Veneer: EBONY RECON Available in all veneers.



Style: BRANDY Veneer: BLACK RECON Available in all veneers.



Style: COGNAC Veneer: GREY RECON Available in all veneers.



Style: EDEN Veneer: MAPLE RECON Available in all veneers.



Style: PINOT Veneer: OAK RECON Available in all veneers.



Style: COGNAC Veneer: WALNUT RECON Available in all veneers.



Style: RIESLING Veneer: WENGE RECON Available in all veneers.




Style: ABSINTHE Veneer: ZEBRANO RECON Available in all veneers.



Style: BRANDY Veneer: BLUE ASH NAT Available in all veneers.



Style: EDEN Veneer: ORANGE ASH NAT Available in all veneers.



Style: RIESLING Veneer: WHITE PAINTABLE (not available in EDEN)



Style: ROUGH HEWN Veneer: NATURAL OAK, NATURAL WALNUT, and NATURAL WHITE ASH only

Available Nominal Sizes:

- * 1.2mm Veneer Sheet (1mm for ROUGH HEWN)- Thickness: 1.2mm/.0472", Width: 1250mm/49.212", Height: 2500mm/98.425"
- * 4mm Large Panel Thickness: 4mm/.1574", Width: 1220mm/48.0315", Height: 2440mm/96.062"
- * 19mm Large Panel Thickness: 19mm/.748", Width: 1220mm/48.0315", Height: 2440mm/96.062" Note: White Paintable is not available in 1.2mm Sheets

FINISHES DISCLAIMER:

The images viewed on printed literature may not be a true representation of the actual pattern size or color. Interlam is not responsible for the buyer's dissatisfaction due to receiving a product that is different in than the perceived size and color. It is the responsibility of the buyer and / or specifier to request a physical sample of a pattern or finish prior to placing an order.



Give New Life to Surfaces

and create, astonishment, visual and tactile curiosity. Motion I's sensational surfaces provide a wide variety of panels and components for the Furniture, Kitchen and Bath, Hospitality and Retail Industries.

Motion I is a product produced by applying natural wood or reconstituted Alpi veneers (CATAS certified), as well as melamine and paintable melamine surfaces, mostly to MDF substrates. Motion I products are tailored specifically to meet the customer's requirements and specifications. The substrates used are certified CARB Phase II compliant.

MOTION I

We prefer to use Alpi reconstituted veneers, because they are low formaldehyde and produced only from sustainable, well managed Timber resources with a declaration of FSC Controlled Wood. Also our customers can choose veneer from the ALPI catalog with matching edgebanding.

More information: WWW.INTERLAM-DESIGN.COM





INTERLAM, INC.



391 Hickory Street Mount Airy, NC 27030 (336) 786-6254 800-237-7052 INTERLAM-DESIGN.com